Project	Catalog #	Туре	
Prepared by	Notes	Date	





Typical Applications
• Light Commercial • Retail • Residential

# Interactive Menu

- Order Information page 2
- Photometric Data page 3
- Product Warranty

### **Product Certification**















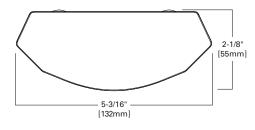
### **Product Features**

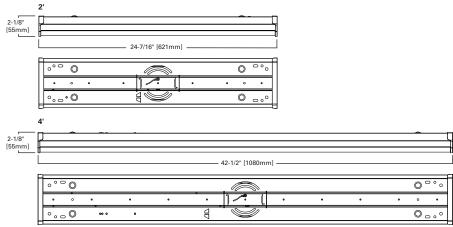


## **Top Product Features**

- 2' and 4' options available
- 0-10V dimming and phase cut dimming 120V control options available
- · Optional 93CRI LED for accurate color rendering
- · 80 CRI in 3500K and 4000K, 90 CRI in 3000K and 4000K
- · Suitable for ceiling, wall, or suspension mounting

## **Dimensional and Mounting Details**







Metalux WPLD

### **Order Information**

								Input cu	rrent (A)
Catalog Number	UPC	CCT (K)	CRI (Min)	Delivered Lumens	Watts	Efficacy (Im/W)	Dimming Controls	120V	277V
2WPLD2035R	080083785384	3500	80	2302	19	119	Triac Dimming to 10%	0.16	
2WPLD2040R	080083750627	4000	80	2367	20	119	Triac Dimming to 10%	0.17	
4WPLD3240R	080083838264	4000	80	3878	34	115	Triac Dimming to 10%	0.28	
4WPLD3130R9	080083750634	3000	94	3102	37	85	Triac Dimming to 10%	0.30	
4WPLD3140R9	080083747467	4000	93	3452	37	94	Triac Dimming to 10%	0.31	
4WPLD4035R	080083785391	3500	80	4468	37	119	Triac Dimming to 10%	0.31	
4WPLD4040R	080083801381	4000	80	4576	39	118	Triac Dimming to 10%	0.32	
2WPLD2035C	080083750610	3500	80	2319	20	117	0-10V Dimming to 10%	0.17	0.07
2WPLD2040C	080083801367	4000	80	2368	20	119	0-10V Dimming to 10%	0.17	0.07
4WPLD4035C	080083750603	3500	80	4557	39	118	0-10V Dimming to 10%	0.32	0.14
4WPLD4040C	080083749676	4000	80	4576	39	118	0-10V Dimming to 10%	0.32	0.14

#### Accessories

Accessories (Order Separately)					
HBAYC-CHAIN/SET/U=(2) V-Hook Hangers, 36 in. Chain Sets w/S-Hooks (1) Y-TOGGLE-30=30 in. Suspension Aircraft Cable Kit (specify if another length needed) 2WPLDLNS=2 ft. Replacement Lens 4WPLDLNS=4 ft. Replacement Lens					
Notes					
(1) Separate junction box (by others) required for power on all suspended options.					

## **Energy and Performance Data**

## Load Data

	2'	4'	
PF	0.99	0.99	
THD%	13	14	
Weight	3.4	5.8	
Low Temp Start	-20C	-20C	

#### **Shipping Data**

Catalog Base	Wt.	Units per Pallet
2WPLD	3.5 lbs.	144
4WPLD	4 lbs.	72

## **Product Specifications**

#### Construction

- Housing consists of cold rolled steel with emboss for extra rigidity
- Post painted with reflective, baked-on white enamel with pretreated metal
- High-impact plastic end caps

#### **Shielding**

- Smooth white lens with uniform, glare-free output
- Equivalent to a 2-lamp fluorescent T8 wrap

#### Installation

- Mounting slots for easy wire connection within junction box
- Suitable for single surface or suspension mount applications

#### Electrica

- · Projected life of L70 at 50,000 hours
- Efficacy up to 119 lm/W
- Optional 93 CRI LED's in 3000K or 4000K
- Phase cut dimming with 10-100% (120V and R models only)
- 0-10V dimming available (120-277V and C models only)

#### Warranty

· Five year warranty

#### Compliance

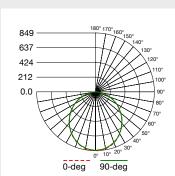
- cULus 1598 listed for damp locations
- Energy Star Certified for 120V versions
- Meets FCC part 15 class B requirements
- Complies with IESNA LM-79 and LM-80 testing standards
- · RoHS compliant
- DesignLights Consortium Qualified and classified for DLC Standard (120-277V models only)
- Suitable for use in closet storage spaces when installed in accordance with NFPA-70 and NEC 410.16 spacing requirements
- T24 High Efficiency residential compliant models available



Metalux **WPLD** 

### **Photometric Data**





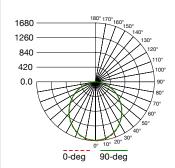
### 2WPLD2035C

**Electronic Driver** Linear LED 3500K

Spacing criterion: (II) 1.24 x mounting height,  $(\bot)$  1.24 x mounting height

Lumens: 2318.6 Input Watts: 19.6W Efficacy: 118.5 LPW

Test Report: 2WPLD2035C.IES



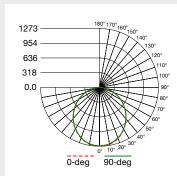
#### 4WPLD4035C

**Electronic Driver** Linear LED 3500K

Spacing criterion: (II) 1.24 x mounting height, (⊥) 1.24 x mounting height

Lumens: 4467 Input Watts: 37.5W Efficacy: 119 LPW

Test Report: 4WPLD4035C.IES



#### 4WPLD3140R9

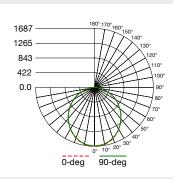
**Electronic Driver** 

Linear LED 4000K, >90CRI

Spacing criterion: (II) 1.24 x mounting height, (⊥) 1.24 x mounting height

Lumens: 3452 Input Watts: 36.8W Efficacy: 94 LPW

Test Report: 4WPLD3140R9.IES



#### 4WPLD4040C

**Electronic Driver** 

Linear LED 4000K

Spacing criterion: (II) 1.24 x mounting height, (⊥) 1.24 x mounting height

Lumens: 4576 Input Watts: 38.6W Efficacy: 118.4 LPW

Test Report: 4WPLD4040C.IES

